S-8600

4-Port UHF RFID Reader



1. Key Features

	Feature	Descriptions		
1	Impinj R2000 Built-in	Impinj Indy R2000 chip as RF transceiver.		
2	Anti-collision Algorithm	Unique I - Search multi-tag identification algorithm providing the highest efficiency.		
3	Optimized Algorithm for Tags with Small Volume	Optimized applications for small volume with better tags respond time.		
4	Dual CPU Architecture	Main CPU: tag inventory; Assistant CPU: data management.		
		Tag inventory and data transfer are parallel and simultaneous.		
5	Fast 4-Antenna SwitchInventory	Every antenna's inventory duration is configurable (Minimum Duration: 30 ms).		
		Polling from ANT 1 to ANT 4.		
	Two Modes for Inventory	Buffer mode and Real-time mode.		
6		Tags will be stored as buffer under buffer mode.		
		Tags will send data under real-time mode. This mode allows user to get tag data instantly.		
7	Hardware System Halt Detection	Hardware CPU status surveillance.		
		Run for 24hours X 365 days without system halt.		
8	PA Health Surveillance	PA status surveillance.		
J		Make sure PA never works under saturated state. Protected it for long term operation.		
9	18000-6B/6C Full Compatible	It can be switched rapidly between 18000-6B and 18000-6C tag.		
	18000-6B Large Data Read/Write	Read 216 bytes in one time taking less than 500ms.		
10		Write 216 bytes in one time taking less than 3.5 seconds.		
		It can read/write data with different lengths.		
	Antenna Connection Detection	Detect antenna connection.		
11		Protective for RF receiver.		
		It can be canceled with command.		
12	Temperature Sensor	Multi-point surveillance for accurate operating system temperature.		
	Power Output Correction	Dual modules making sure output power can be fine adjusted.		
13		Dual modules working and keeping correction unless they are both damaged.		
	Excellent Cooling Design	Heat dissipation and large cooling surface design.		
14		Thermal coupling interfaces using high-thermal conductivity solid materials which ensure stable performance under high temperature.		

2. 2.Product View




S-8600 Back view



S-8600 Front view



S-8600 Left view



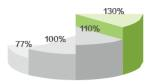
S-8600 Right view

3. Electrical

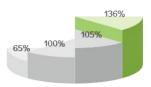
Parameters

Dimension S-8600: 240(L)**180(W)*28(H)mm Weight S-8600: 1.2kg Body Material Die-cast aluminum Input Voltage DC 12V ~ 18V Standby Mode Current <80mA Sleep Mode Current 700mA +/-5% @ DC 12V Input Operating Temperature -20 °C ~ + 85 °C Storage Temperature -20 °C ~ + 85 °C Storage Temperature FPC global UHF Class 1 Gen 2 / ISO 18000-6C / ISO 18000-6B Spectrum Range 902MHz - 928MHz, 865MHz = 868MHz US, Canada and other regions following U.S. FCC Europe and other regions following ETSI EN 302 208 Mainland China, Taiwan, Korea, Malaysia Output Power 0 - 33dBm RF Connector TNC/RP-TNC Output Power Precision +/- 1dB Output Power Flatness Receive Sensitivity - 85 dBm Peak Inventory Speed 700 tags/sec Tag Buffer Capacity Tag RSSI Antenna Detector Supported Working Mode Single/DRM Host Communication RS-232 or TCP/IP GPIO 2 input optical coupling & 2 output coupling Baud Rate Heat Dissipation Air cooling		Electrical
Body Material Input Voltage DC 12V ~ 18V Standby Mode Current <pre></pre>	Dimension	S-8600 : 240(L)*180(W)*28(H)mm
Input Voltage Standby Mode Current Sleep Mode Current <100uA Max Operating Current Operating Temperature -20 °C ~ + 85 °C Storage Temperature -20 °C ~ + 85 °C Humidity S%RH - 95%RH (non -condensing) Interface Protocol Spectrum Range 902MHz - 928MHz, 865MHz - 868MHz US, Canada and other regions following U.S. FCC Supported Regions US, Canada and other regions following ETSI EN 302 208 Mainland China, Taiwan, Korea, Malaysia Output Power RF Connector TNC/RP-TNC Output Power Precision 4/- 1dB Output Power Flatness +/- 0.2dB Receive Sensitivity Reak Inventory Speed Tag Buffer Capacity 1000 tags @ 96 bit EPC Tag RSSI Antenna Detector Supported Antenna Detector Ambient Temp Monitor Supported Working Mode Single/DRM Host Communication RS-232 or TCP/IP GPIO 2 input optical coupling & 2 output coupling Baud Rate 115200 bps/38400bps	Weight	S-8600 : 1.2kg
Standby Mode Current Sleep Mode Current 100uA Max Operating Current 20 °C ~ + 85 °C Storage Temperature 20 °C ~ + 85 °C Humidity 5%RH - 95%RH (non -condensing) Interface Protocol EPC global UHF Class 1 Gen 2 / ISO 18000-6C / ISO 18000-6B Spectrum Range 902MHz - 928MHz, 865MHz - 868MHz US, Canada and other regions following U.S. FCC Supported Regions Europe and other regions following ETSI EN 302 208 Mainland China, Taiwan, Korea, Malaysia Output Power 0 - 33dBm RF Connector TNC/RP-TNC Output Power Precision +/- 1dB Output Power Flatness +/- 0.2dB Receive Sensitivity < -85 dBm Peak Inventory Speed >700 tags/sec Tag Buffer Capacity 1000 tags @ 96 bit EPC Tag RSI Supported Antenna Detector Supported Antenna Detector Supported Morking Mode Single/DRM Host Communication RS-232 or TCP/IP GPIO 2 input optical coupling & 2 output coupling Baud Rate 115200 bps/38400bps 	Body Material	Die-cast aluminum
Sleep Mode Current Max Operating Current Operating Temperature -20 °C ~ + 85 °C Storage Temperature -20 °C ~ + 85 °C Humidity 5%RH - 95%RH (non -condensing) Interface Protocol Spectrum Range 902MHz - 928MHz, 865MHz - 868MHz US, Canada and other regions following U.S. FCC Supported Regions US, Canada and other regions following ETSI EN 302 208 Mainland China, Taiwan, Korea, Malaysia Output Power 0 - 33dBm RF Connector TNC/RP-TNC Output Power Precision +/- 1dB Output Power Flatness Receive Sensitivity < -85 dBm Peak Inventory Speed Tag Buffer Capacity 1000 tags @ 96 bit EPC Tag RSSI Supported Antenna Detector Ambient Temp Monitor Working Mode Single/DRM Host Communication RS-232 or TCP/IP GPIO 2 input optical coupling & 2 output coupling Baud Rate 115200 bps/38400bps	Input Voltage	DC 12V ~ 18V
Max Operating Current Operating Temperature - 20 °C ~ + 85 °C Storage Temperature - 20 °C ~ + 85 °C Humidity S%RH ~ 95%RH (non ~condensing) Interface Protocol Spectrum Range 902MHz − 928MHz, 865MHz − 868MHz US, Canada and other regions following U.S. FCC Supported Regions US, Canada and other regions following ETSI EN 302 208 Mainland China, Taiwan, Korea, Malaysia Output Power 0 − 33dBm RF Connector TNC/RP-TNC Output Power Precision +/- 1dB Output Power Flatness +/- 0.2dB Receive Sensitivity < −85 dBm Peak Inventory Speed Tag Buffer Capacity 1000 tags @ 96 bit EPC Tag RSSI Antenna Detector Ambient Temp Monitor Supported Working Mode Host Communication RS-232 or TCP/IP GPIO 2 input optical coupling & 2 output coupling Baud Rate 115200 bps/38400bps	Standby Mode Current	<80mA
Operating Temperature - 20 °C ~ + 85 °C Storage Temperature - 20 °C ~ + 85 °C Humidity 5%RH - 95%RH (non -condensing) Interface Protocol EPC global UHF Class 1 Gen 2 / ISO 18000-6C / ISO 18000-6B Spectrum Range 902MHz − 928MHz, 865MHz − 868MHz US, Canada and other regions following U.S. FCC Europe and other regions following ETSI EN 302 208 Mainland China, Taiwan, Korea, Malaysia Output Power 0 − 33dBm RF Connector TNC/RP-TNC Output Power Precision +/- 1dB Output Power Flatness +/- 0.2dB Receive Sensitivity < -85 dBm Peak Inventory Speed >700 tags/sec Tag Buffer Capacity 1000 tags @ 96 bit EPC Tag RSSI Antenna Detector Supported Ambient Temp Monitor Supported Working Mode FS-232 or TCP/IP GPIO 2 input optical coupling & 2 output coupling Baud Rate 115200 bps/38400bps	Sleep Mode Current	<100uA
Storage Temperature - 20 °C ~ + 85 °C Humidity 5%RH - 95%RH (non -condensing) Interface Protocol EPC global UHF Class 1 Gen 2 / ISO 18000-6C / ISO 18000-6B Spectrum Range 902MHz - 928MHz, 865MHz - 868MHz US, Canada and other regions following U.S. FCC Supported Regions Europe and other regions following ETSI EN 302 208 Mainland China, Taiwan, Korea, Malaysia Output Power 0 - 33dBm RF Connector TNC/RP-TNC Output Power Precision +/- 1dB Output Power Flatness +/- 0.2dB Receive Sensitivity < -85 dBm Peak Inventory Speed >700 tags/sec Tag Buffer Capacity 1000 tags @ 96 bit EPC Tag RSSI Supported Antenna Detector Supported Antenna Detector Supported Working Mode Single/DRM Host Communication RS-232 or TCP/IP GPIO 2 input optical coupling & 2 output coupling Baud Rate 115200 bps/38400bps	Max Operating Current	700mA +/-5% @ DC 12V Input
Humidity 55%RH - 95%RH (non -condensing) Interface Protocol EPC global UHF Class 1 Gen 2 / ISO 18000-6C / ISO 18000-6B Spectrum Range 902MHz - 928MHz, 865MHz - 868MHz US, Canada and other regions following U.S. FCC Supported Regions Europe and other regions following ETSI EN 302 208 Mainland China, Taiwan, Korea, Malaysia Output Power 0 - 33dBm RF Connector TNC/RP-TNC Output Power Precision +/- IdB Output Power Flatness +/- 0.2dB Receive Sensitivity < -85 dBm Peak Inventory Speed >700 tags/sec Tag Buffer Capacity 1000 tags @ 96 bit EPC Tag RSSI Supported Antenna Detector Supported Antenna Detector Supported Working Mode Single/DRM Host Communication RS-232 or TCP/IP GPIO 2 input optical coupling & 2 output coupling Baud Rate 115200 bps/38400bps	Operating Temperature	- 20 °C ~ + 85 °C
Interface Protocol EPC global UHF Class 1 Gen 2 / ISO 18000-6C / ISO 18000-6B Spectrum Range 902MHz – 928MHz, 865MHz – 868MHz US, Canada and other regions following U.S. FCC Europe and other regions following ETSI EN 302 208 Mainland China, Taiwan, Korea, Malaysia Output Power 0 – 33dBm RF Connector TNC/RP-TNC Output Power Precision +/- 1dB Output Power Flatness +/- 0.2dB Receive Sensitivity < -85 dBm Peak Inventory Speed 700 tags/sec Tag Buffer Capacity 1000 tags @ 96 bit EPC Tag RSSI Supported Antenna Detector Supported Ambient Temp Monitor Working Mode Single/DRM Host Communication RS-232 or TCP/IP GPIO 2 input optical coupling & 2 output coupling Baud Rate 115200 bps/38400bps	Storage Temperature	- 20 °C ~ + 85 °C
Spectrum Range 902MHz – 928MHz, 865MHz – 868MHz US, Canada and other regions following U.S. FCC Europe and other regions following ETSI EN 302 208 Mainland China, Taiwan, Korea, Malaysia Output Power 0 – 33dBm RF Connector TNC/RP-TNC Output Power Flatness +/- 1dB Output Power Flatness +/- 0.2dB Receive Sensitivity < -85 dBm Peak Inventory Speed Tag Buffer Capacity 1000 tags @ 96 bit EPC Tag RSSI Supported Antenna Detector Supported Ambient Temp Monitor Working Mode Host Communication RS-232 or TCP/IP GPIO 2 input optical coupling & 2 output coupling Baud Rate 115200 bps/38400bps	Humidity	5%RH - 95%RH (non -condensing)
US, Canada and other regions following U.S. FCC Europe and other regions following ETSI EN 302 208 Mainland China, Taiwan, Korea, Malaysia Output Power RF Connector TNC/RP-TNC Output Power Precision +/- 1dB Output Power Flatness +/- 0.2dB Receive Sensitivity < -85 dBm Peak Inventory Speed > 700 tags/sec Tag Buffer Capacity 1000 tags @ 96 bit EPC Tag RSSI Supported Antenna Detector Supported Ambient Temp Monitor Supported Working Mode Single/DRM Host Communication RS-232 or TCP/IP GPIO 2 input optical coupling & 2 output coupling Baud Rate 115200 bps/38400bps	Interface Protocol	EPC global UHF Class 1 Gen 2 / ISO 18000-6C / ISO 18000-6B
Supported Regions Europe and other regions following ETSI EN 302 208 Mainland China, Taiwan, Korea, Malaysia Output Power RF Connector TNC/RP-TNC Output Power Precision +/- 1dB Output Power Flatness +/- 0.2dB Receive Sensitivity < -85 dBm Peak Inventory Speed >700 tags/sec Tag Buffer Capacity 1000 tags @ 96 bit EPC Tag RSSI Supported Antenna Detector Supported Antenna Detector Supported Working Mode Single/DRM Host Communication RS-232 or TCP/IP GPIO 2 input optical coupling & 2 output coupling Baud Rate 115200 bps/38400bps	Spectrum Range	902MHz − 928MHz , 865MHz − 868MHz
Mainland China, Taiwan, Korea, Malaysia Output Power 0 - 33dBm RF Connector TNC/RP-TNC Output Power Precision +/- 1dB Output Power Flatness +/- 0.2dB Receive Sensitivity <-85 dBm Peak Inventory Speed >700 tags/sec Tag Buffer Capacity 1000 tags @ 96 bit EPC Tag RSSI Supported Antenna Detector Supported Antenna Detector Supported Working Mode Single/DRM Host Communication RS-232 or TCP/IP GPIO 2 input optical coupling & 2 output coupling Baud Rate		US, Canada and other regions following U.S. FCC
Output Power 0 – 33dBm RF Connector TNC/RP-TNC Output Power Precision +/- 1dB Output Power Flatness +/- 0.2dB Receive Sensitivity < -85 dBm Peak Inventory Speed > 700 tags/sec Tag Buffer Capacity 1000 tags @ 96 bit EPC Tag RSSI Supported Antenna Detector Supported Antenna Detector Supported Working Mode Single/DRM Host Communication RS-232 or TCP/IP GPIO 2 input optical coupling & 2 output coupling Baud Rate 115200 bps/38400bps	Supported Regions	Europe and other regions following ETSI EN 302 208
RF Connector Output Power Precision +/- 1dB Output Power Flatness +/- 0.2dB Receive Sensitivity <-85 dBm Peak Inventory Speed >700 tags/sec Tag Buffer Capacity 1000 tags @ 96 bit EPC Tag RSSI Supported Antenna Detector Supported Ambient Temp Monitor Working Mode Host Communication RS-232 or TCP/IP GPIO 2 input optical coupling & 2 output coupling Baud Rate T/- 1dB +/- 1dB +/- 0.2dB */- 0.2d		Mainland China, Taiwan, Korea, Malaysia
Output Power Precision +/- 1dB Output Power Flatness +/- 0.2dB Receive Sensitivity < -85 dBm Peak Inventory Speed >700 tags/sec Tag Buffer Capacity 1000 tags @ 96 bit EPC Tag RSSI Supported Antenna Detector Supported Ambient Temp Monitor Supported Working Mode Single/DRM Host Communication RS-232 or TCP/IP GPIO 2 input optical coupling & 2 output coupling Baud Rate 115200 bps/38400bps	Output Power	0 – 33dBm
Output Power Flatness +/- 0.2dB Receive Sensitivity < -85 dBm Peak Inventory Speed >700 tags/sec Tag Buffer Capacity 1000 tags @ 96 bit EPC Tag RSSI Supported Antenna Detector Supported Ambient Temp Monitor Supported Working Mode Single/DRM Host Communication RS-232 or TCP/IP GPIO 2 input optical coupling & 2 output coupling Baud Rate 115200 bps/38400bps	RF Connector	TNC/RP-TNC
Receive Sensitivity < -85 dBm Peak Inventory Speed >700 tags/sec Tag Buffer Capacity 1000 tags @ 96 bit EPC Tag RSSI Supported Antenna Detector Supported Ambient Temp Monitor Supported Working Mode Single/DRM Host Communication RS-232 or TCP/IP GPIO 2 input optical coupling & 2 output coupling Baud Rate 115200 bps/38400bps	Output Power Precision	+/- 1dB
Peak Inventory Speed >700 tags/sec Tag Buffer Capacity 1000 tags @ 96 bit EPC Tag RSSI Supported Antenna Detector Supported Ambient Temp Monitor Supported Working Mode Single/DRM Host Communication RS-232 or TCP/IP GPIO 2 input optical coupling & 2 output coupling Baud Rate 115200 bps/38400bps	Output Power Flatness	+/- 0.2dB
Tag Buffer Capacity 1000 tags @ 96 bit EPC Tag RSSI Supported Antenna Detector Supported Ambient Temp Monitor Working Mode Single/DRM Host Communication RS-232 or TCP/IP GPIO 2 input optical coupling & 2 output coupling Baud Rate 115200 bps/38400bps	Receive Sensitivity	< -85 dBm
Tag RSSI Supported Antenna Detector Supported Ambient Temp Monitor Supported Working Mode Single/DRM Host Communication RS-232 or TCP/IP GPIO 2 input optical coupling & 2 output coupling Baud Rate 115200 bps/38400bps	Peak Inventory Speed	>700 tags/sec
Antenna Detector Supported Ambient Temp Monitor Supported Working Mode Single/DRM Host Communication RS-232 or TCP/IP GPIO 2 input optical coupling & 2 output coupling Baud Rate 115200 bps/38400bps	Tag Buffer Capacity	1000 tags @ 96 bit EPC
Ambient Temp Monitor Supported Working Mode Single/DRM Host Communication RS-232 or TCP/IP GPIO 2 input optical coupling & 2 output coupling Baud Rate 115200 bps/38400bps	Tag RSSI	Supported
Working Mode Single/DRM Host Communication RS-232 or TCP/IP GPIO 2 input optical coupling & 2 output coupling Baud Rate 115200 bps/38400bps	Antenna Detector	Supported
Host Communication RS-232 or TCP/IP GPIO 2 input optical coupling & 2 output coupling Baud Rate 115200 bps/38400bps	Ambient Temp Monitor	Supported
GPIO 2 input optical coupling & 2 output coupling Baud Rate 115200 bps/38400bps	Working Mode	Single/DRM
Baud Rate 115200 bps/38400bps	Host Communication	RS-232 or TCP/IP
	GPIO	2 input optical coupling & 2 output coupling
Heat Dissipation Air cooling	Baud Rate	115200 bps/38400bps
	Heat Dissipation	Air cooling

4. Anti-Collision Algorithm Comparison



100 Tags



200 Tags

Notes: 1.) The test is on same hardware platform in real applications (Taking Impinj dynamic Q algorithm as the reference which is marked with 100%).

- 2.) The chart shows the comparison for the first round inventory performance.
- 3.) It is tested on the same hardware platform.

Algorithm	Description	
	Standard 18000-6C algorithm.	
Standard fixed Qalgorithm	The performance is reduced significantly when tag quantity gets larger.	
	The efficiency is not high when tag quantity is small.	
	The algorithm of Impinj.	
Impinj dynamic Qalgorithm	It has a good efficiency for various tag quantities.	
	It sacrifices some performance for the sake of compatibility.	
	Based on Impinj dynamic Q algorithm.	
I–Search dynamic Q algorithm V1.0	The performance is optimized.	
	It's the algorithm for firmware version 6.6 or below.	
	Based on Impinj dynamic Q algorithm.	
	• It's a brand new data structure, the performance of which is significantly	
I–Search dynamic Q algorithm V2.0	improved for firmware version 6.7 or above.	
	The improvement of performance can be easily sensed after the first	
	round of inventory especially when the tag volume increases.	

5. PIN Assignments

PIN Assignments






PIN ID	Function	Equivalent Circuit	Instructions
PIN 1	GPIO 1 Input +		• Voltage between PIN 1,2 (PIN 3,4) <=12V
PIN 2	GPIO 1 Input -	~ -	Hetero polarity
PIN 3	GPIO 2 Input +	∞	• LED equivalent resistance 470Ω
PIN 4	GPIO 2 Input -	4 4	• Response time <= 150uS
PIN 5	GPIO 4 Output	5	• Voltage between PIN 5,6 (PIN 7,8)<=12V
PIN 6	GPIO 4 Output	· 产	Non-polarity
PIN 7	GPIO 3 Output	7 \$ _\{F}	\bullet On resistance110 Ω
PIN 8	GPIO 3 Output	8	• Response time <= 6mS

6. Product Dimensions (unit: MM)

Any discrepancy, please defer to the real product instead.



Contour and holelocation



Whole Thickness